



Investor meeting at ASTRO

September 16, 2019

Agenda

Setting the new standard in value-based healthcare

Dr Richard Hausmann,
President and CEO Elekta

Quality radiation therapy acccessible for all

Maurits Wolleswinkel, President Linac Solutions

Elekta digital solutions elevating outcomes

Sukhveer Singh, President Oncology Informatics Solutions



Important information

This presentation includes forward-looking statements including, but not limited to, statements relating to operational and financial performance, market conditions, and other similar matters. These forward-looking statements are based on current expectations about future events. Although the expectations described in these statements are assumed to be reasonable, there is no guarantee that such forward-looking statements will materialize or are accurate. Since these statements involve assumptions and estimates that are subject to risks and uncertainties, results could differ materially from those set out in the statement. Certain of these risks and uncertainties are described further in the Annual Report in section "Risks and uncertainties". Elekta undertakes no obligation to publicly update or revise any forward-looking statements, whether as a result of new information, future events or otherwise, except as required by law or stock exchange regulations.

This presentation is intended for investors and analysts only. Some products are still in research and/or not cleared/approved in all markets. Cancer statistics are given to show the potential market in the respective area and does not mean that Elekta currently has products to treat these indications.





Setting the new standard in valuebased healthcare

Dr Richard Hausmann, President and CEO

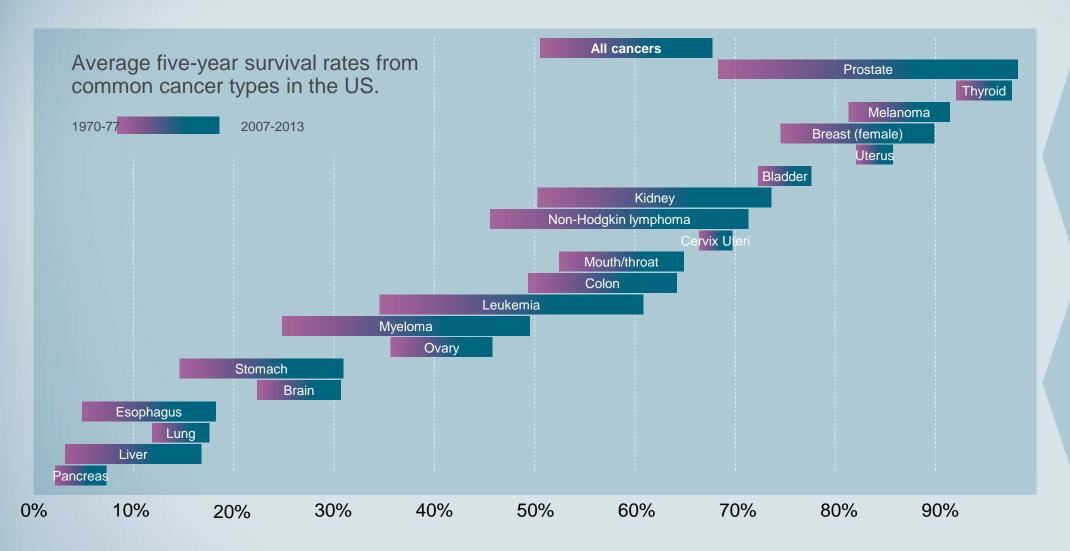
We are Precision. Radiation. Medicine.

Everyone with cancer should have access to and benefit from precise, personalized radiotherapy





The need for Precision Radiation Medicine



Improve operational efficiency and patient experience by hypofractionation

Improve outcomes by safe dose escalation



Patient outcomes and access shaping industry trends



Trends aligns well with our strategy of Precision Radiation Medicine



Elekta Unity

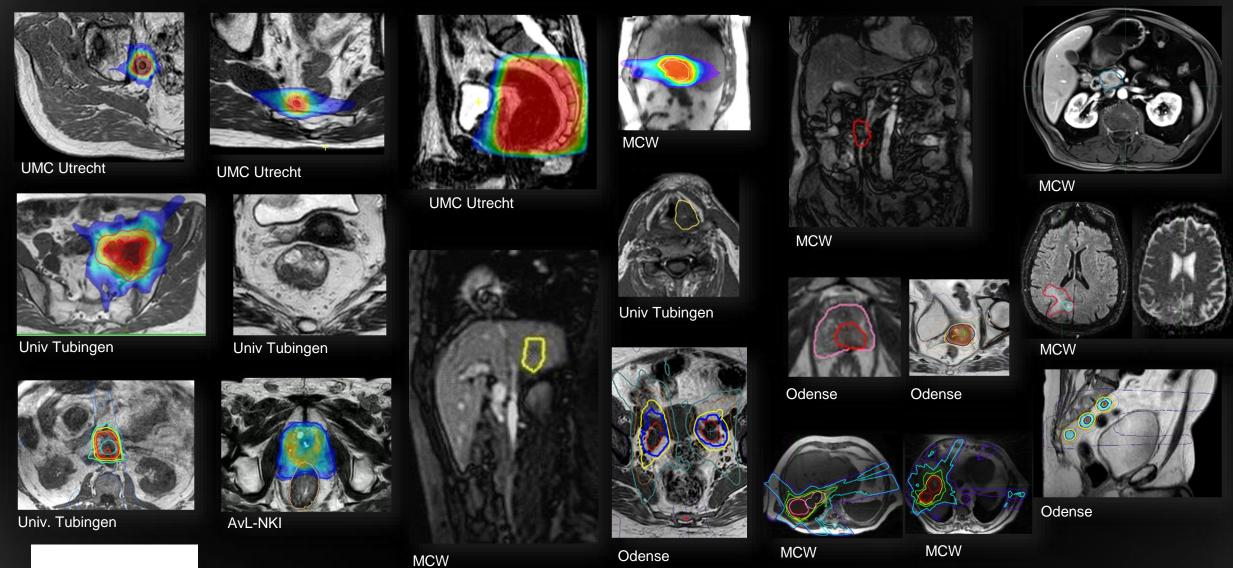
Unlocking

hypofractionation possibilities and clinical discoveries for new anatomies



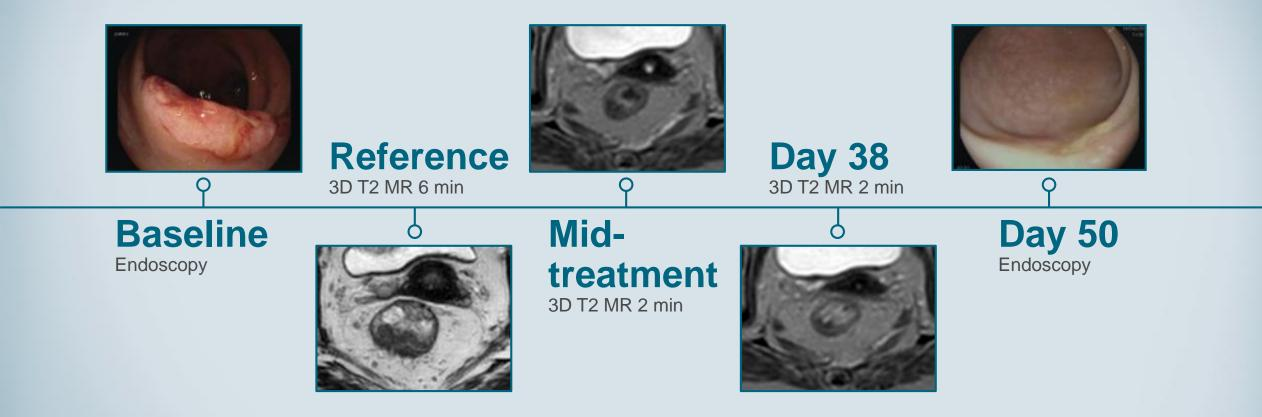


Clinical utilization from Aug 2018 until Sep 2019





Rectal tumor disappearing in 50 days

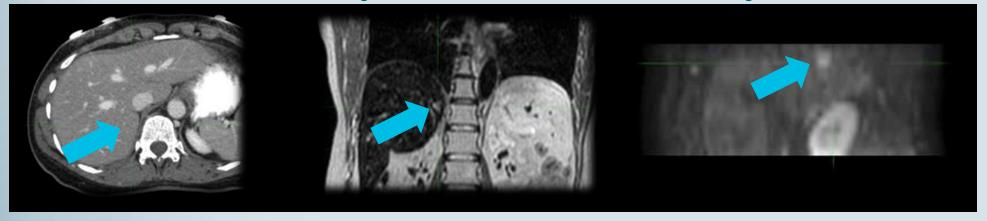




Liver metastasis with Elekta Unity

Planning CT Navigated T2 DWI



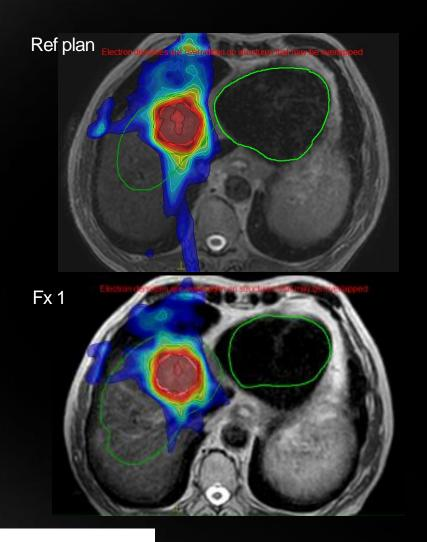


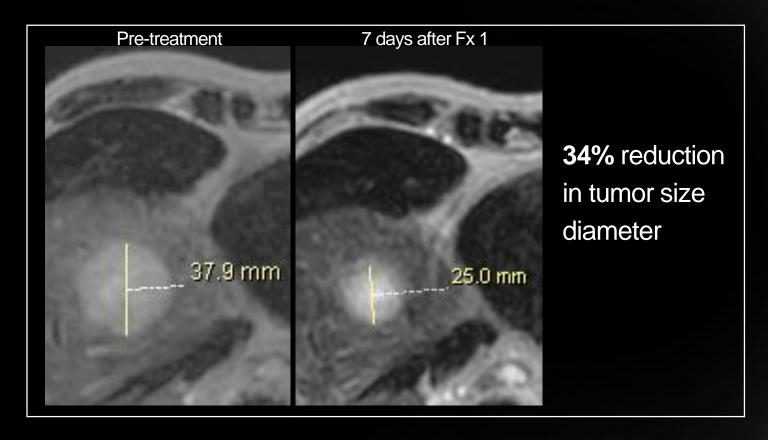


Beam-on monitoring (Sagittal plane)



Clinical precision







Leksell Gamma Knife®

ZERO Margin

ZERO Delay

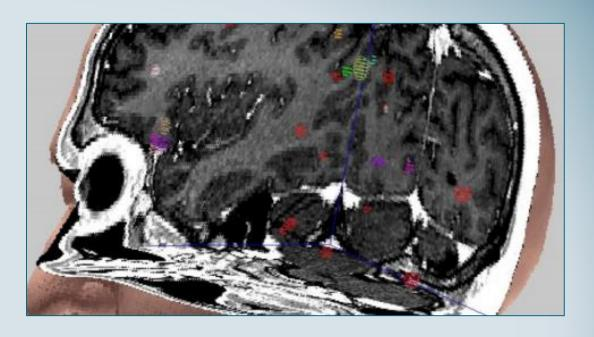
ZERO Harm

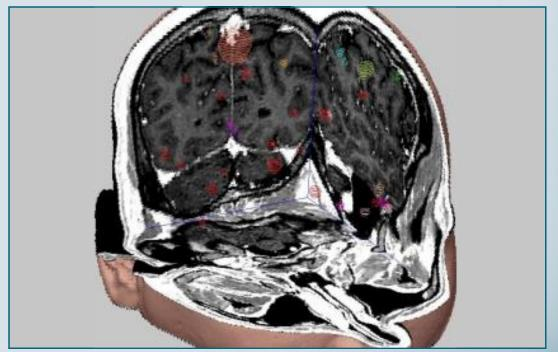




Treatment of multiple brain metastases

Young patient with 34 brain metastases treated efficiently, sparing healthy brain tissue and avoiding neurocognitive decline







Brachytherapy

Going where the tumor is - that's precision





Al-driven service


75%

of our predictive cases were raised by IntelliMax® AI algorithms

>3,000

IntelliMax-generated cases have been raised to avoid clinical interruptions/downtime





Introducing ProKnow

Standardize quality of treatment

Centralize, archive, view and analyze treatment planning data

Automated Metrics and Performance Scorecards

Cloud base scalable framework







New standards in valuebased healthcare

- MR-linac is driving market growth
- Innovation is the way to improve:
 - Clinical workflow
 - Patient outcome
- "Good enough" is not good enough



Elekta is well positioned for future growth





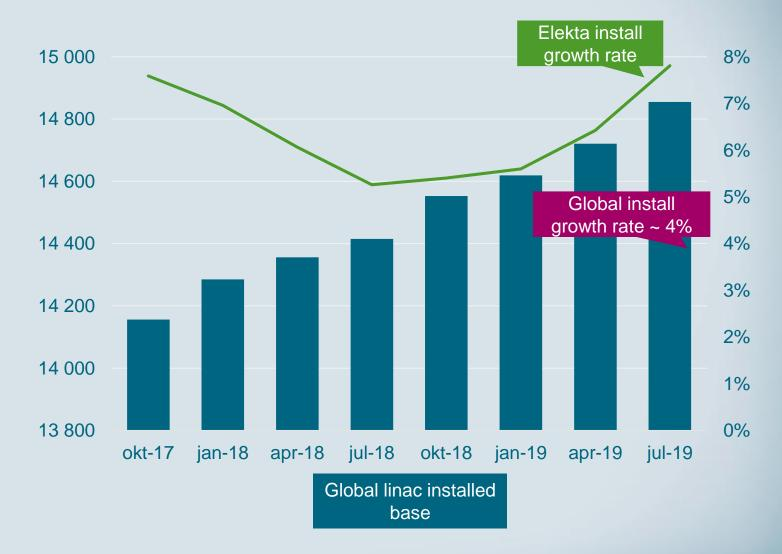
Precision radiation acccessible for all

Maurits Wolleswinkel, President Linac Solutions

Precision radiation accessible for all **Innovation** Market New at **ASTRO** position agenda **Elekta**

Elekta's installed base growing faster than global market

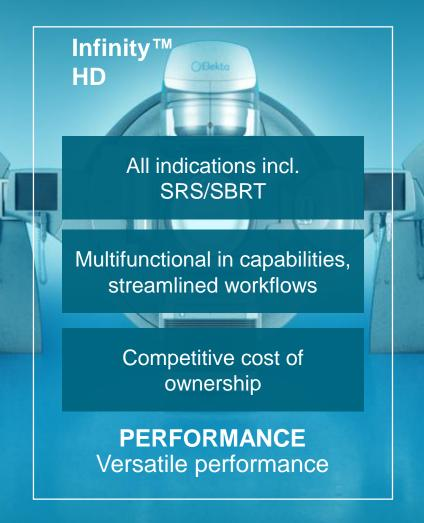
- Solid order and revenue growth
- Gain market share in growth markets
- Stable development in mature markets
- Growing treatment planning system (Monaco[®]) adoption in installed base





We see the customer needs clustered in 3 distinct segments

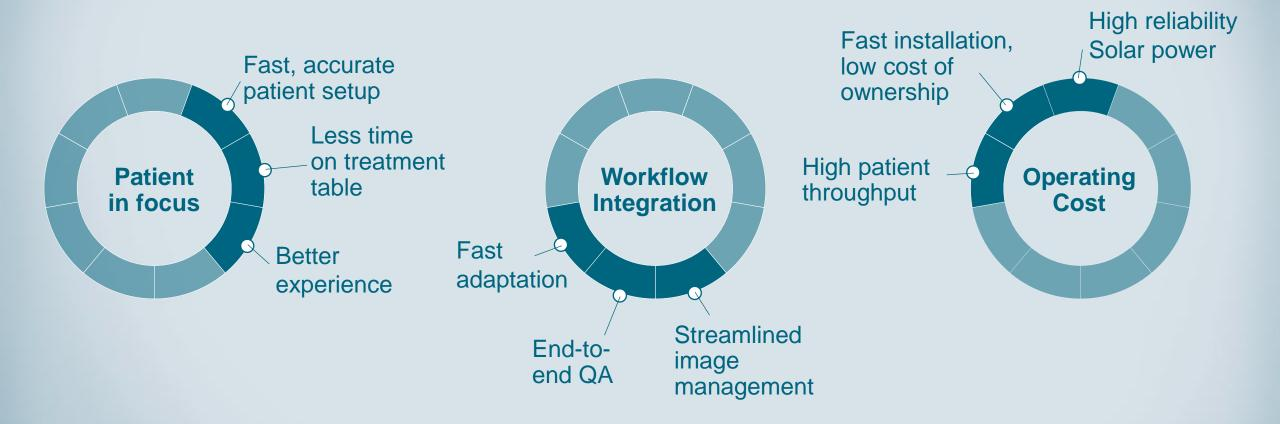






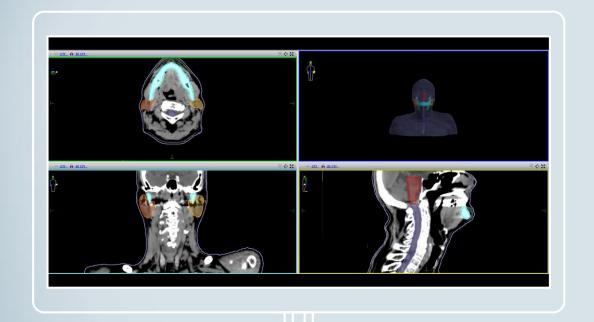


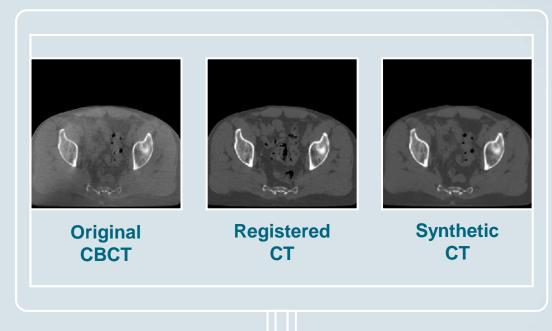
Next innovations focusing on nine areas around the patient, workflow and costs





Key enabler; Al-driven solutions





Al auto-segmentation models

Al synthetic CT creation from CBCT and MRI



Expanding our linac portfolio

Precision Radiation accessible for all

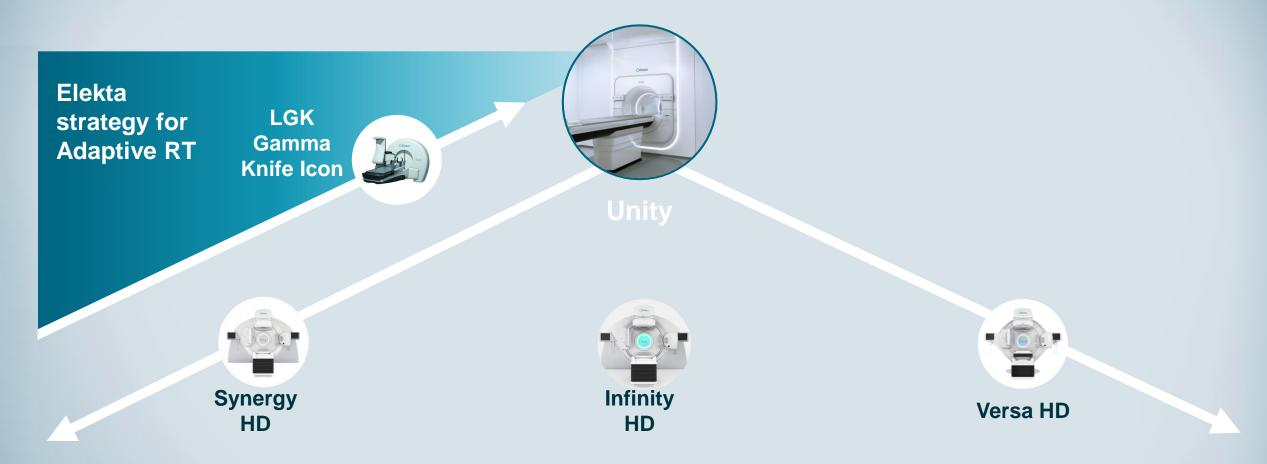
- Versatility
- Footprint & installation
- Workflow integration
- Usability





Elekta approach to adaptive RT

Release new real-time adaptive platform



Leverage real-time adaptive platform in mainstream systems



Introducing response driven personalized care with RGRT

Response Guided Radiation Therapy

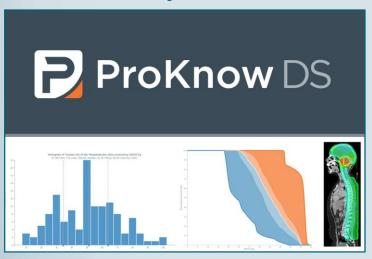




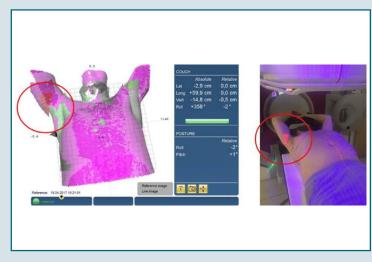
LAUNCHING AT ASTRO

Acquisitions and collaborations to drive more precision and workflow integration

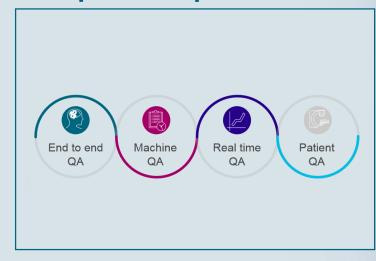
ProKnow acquisition



Surface Guidance with C-RAD



Complete QA portfolio





LAUNCHING AT ASTRO



Stereotaxy made easy

Versa HD



C-RAD SIGRT package*

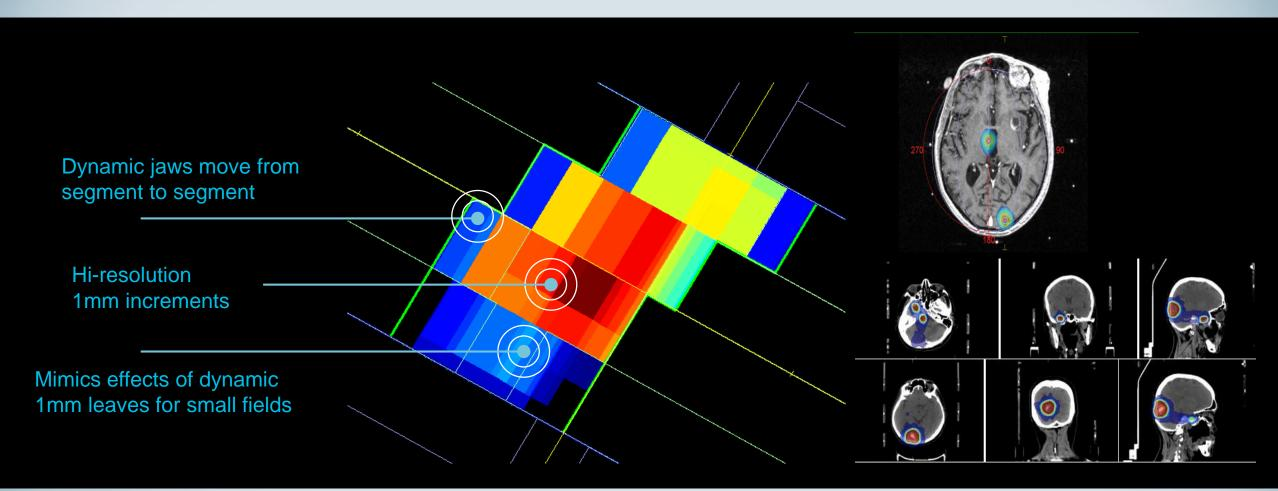


RTsafe



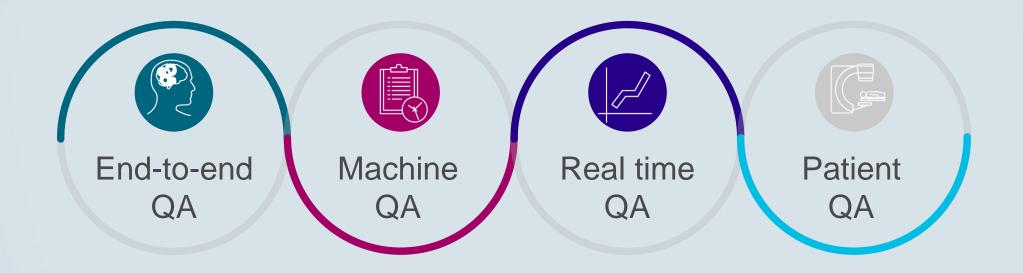


HDRS; 1mm resolution enables leading stereotactic performance





The strategic elements for QA are now in place



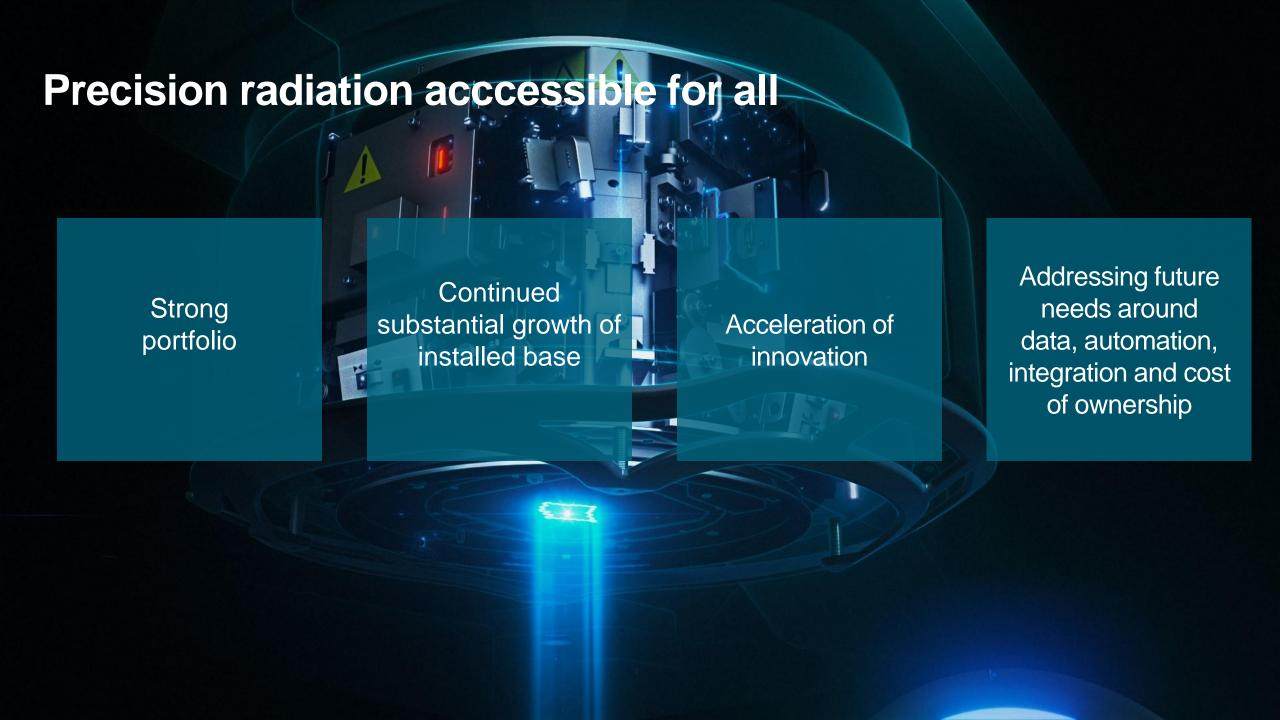












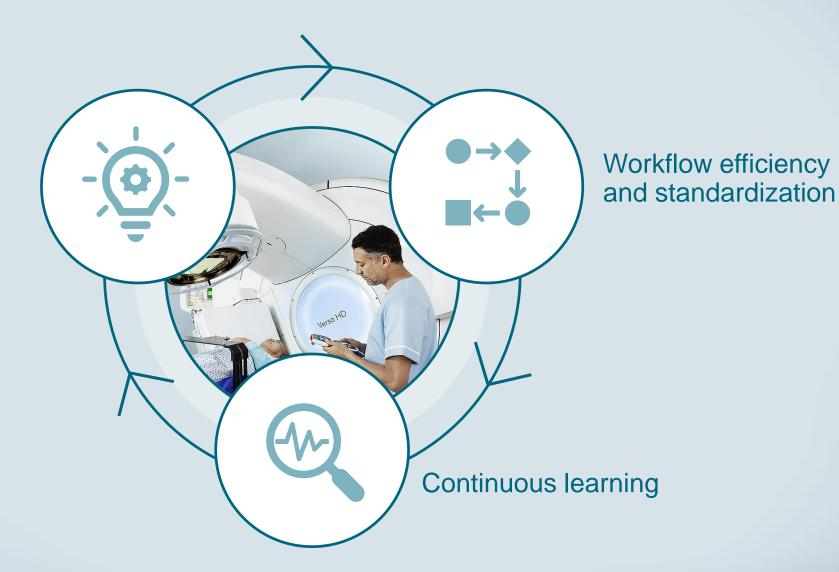


Elekta Digital Solutions elevating outcomes

Sukhveer Singh, President Oncology Informatics Solutions

The framework of software driving value-based care

Evidence-driven decision-making





MOSAIQ[®] Plaza Intelligence for value-based healthcare



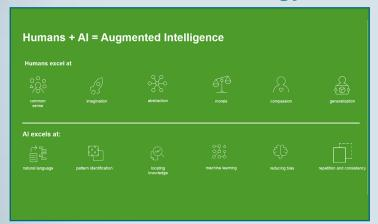




Evidence-based decision support

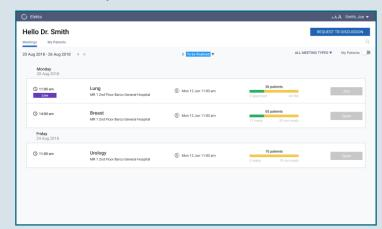


IBM Watson for Oncology



Al-driven decision support based on the latest published evidence and trials

MOSAIQ care collaboration



Multidisciplinary Tumor Board support & Chart round decision review

MOSAIQ's single source of truth



Multidisciplinary single database for all oncology that captures all decision points for every episode



Increased precision with real world data analytics



Analyze single patient

RT-PACS universal and cloud-based

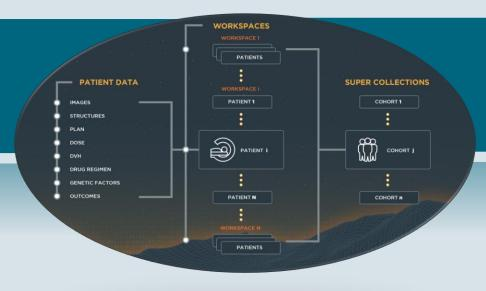
Distributed contouring

Remote peer review

Automated performance scorecards

Custom metrics (clinical outcome)

Evaluate individual vs. 'big data' cohorts



ProKnow[®] = System of Profound Knowledge

Analyze patient populations

Integrated and intuitive

Cohort management

Statistical process control

Comparative effectiveness

Case study libraries

Clinical trials & outcomes analysis



Standardized pathways increase efficiency




MOSAIQ SmartClinic



- MOSAIQ virtually anywhere
- SmartBoard-driven workflows
- Role-based pathway compliance
- Reduce physician burnout





- Save 125 hours every year
- Voice-created structured data
- Eliminate transcription costs
- 5-minute document availability




Our customers state the importance of clinical workflow



"SmartClinic is going to revolutionize clinical workflow. It helps to address physician burnout. You are hitting the nail on the head!"

Christopher D Jahraus MD FACRO ABR Certified Radiation Oncologist Generations Radiotherapy & Oncology, PC





Real-world data driving continuous learning



MOSAIQ® Oncology Analytics

- Measure and benchmark outcomes
- Optimize resource utilization
- Activity-based costing
- Ensure compliance to evolving payment models

METRIQ® Cancer Registry

- Over 3 million outcome records in US
- Align operational decisions with clinical outcomes





Elekta cloud – further improvements to workflow



Scale optimally & simplify access



Standardize multisite workflows



Automate administration





Enabling the future

Real-world data



Leverage real-world data to generate evidence, provide actionable insights and enable continuous learning

Artificial Intelligence



Provide machine learning and artificial intelligencebased decision support tools at the point of care

Patient engagement



Extend workflow solutions to integrate the entire patient care continuum across all care settings



Q&A

Thank you!